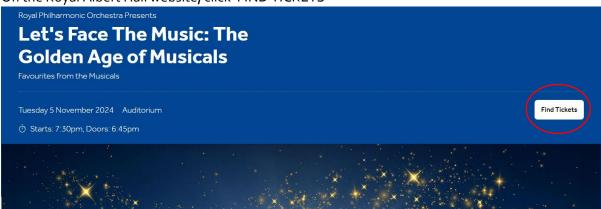
How to Book BSL tickets at the Royal Albert Hall

Thank you for your interest in booking BSL tickets for our performances at the Royal Albert Hall. Please follow the step-by-step instructions below to get the most appropriate seats.


1. Click on the link in bold link which goes to the Royal Albert Hall website:



2. On the Royal Albert Hall website, click 'FIND TICKETS'



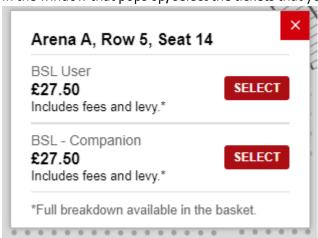
3. Click on the area where BSL tickets will be available (this will be specified on the RPO and Royal Albert Hall event pages)



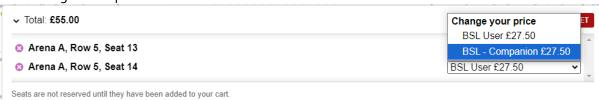
4. Select one of the pink circles in the Arena to select a seat:



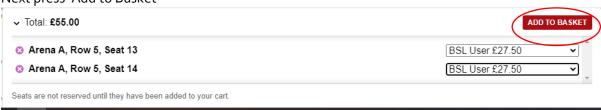
5. In the window that pops up, select the tickets that you would like.



6. Your selected seats will then show at the bottom of the screen. If you would like to change the ticket type of any of your tickets to either a BSL user or companion seat, you can change them using the drop down menu in the small window.



7. Next press 'Add to Basket'



8. Continue through to make a payment.